Statistics on Clinical Activities and Practices of Cervical Cancer Clinics in Kenya, and beyond

Jonah Mink, MD Medical Director MobileODT Philadelphia, PA, USA

Curtis W Peterson, VP Global Health, MobileODT, Tel Aviv, Israel David Levitz, PhD, CTO and Co-founder, MobileODT, Tel Aviv, Israel Paul Blumenthal, MD, MPH, Stanford University, Palo Alto, California, USA







Disclosures

- All authors own stock in MobileODT
- JM, CP, DL receive some salary from MobileODT
- DL sits on MobileODT's Board of Directors





Cervical cancer challenges in LMICs

Lack of infrastructure

- No national cancer registries
- Little information on number of patients, diagnoses, treatments by geographical region
- Lack of access to higher level screening and treatment modalities
- Lack of expert practitioners

Human Resource Deficiencies

- Lack of adequate training
- Absence of supervision
- Limited availability of experts

Operational and policy decisions are difficult for

- Clinical networks and hospitals
- Aid organizations
- National governments







EVA System and Image Portal



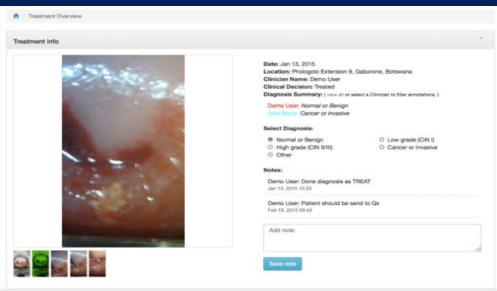


Image Portal

Mobile Colposcope

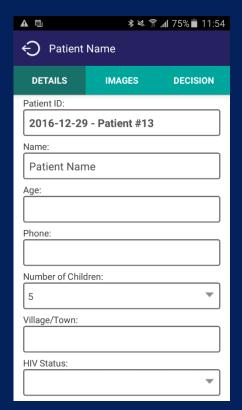
- Smartphone uploads information onto image portal
- Portal back end allows for tabulating statistics on imaging-related activities in cervical cancer clinics in LMICs
- Information can provide insight and help operational decision making



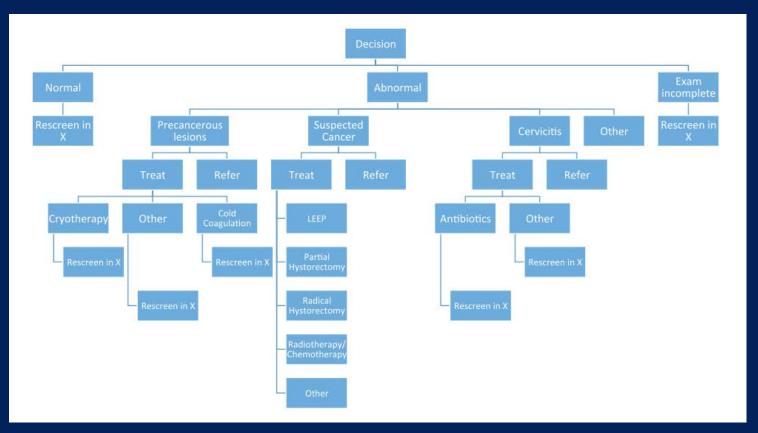




Collecting information on CervDx App



New patient screen



Decision Support Job Aid







Analyses

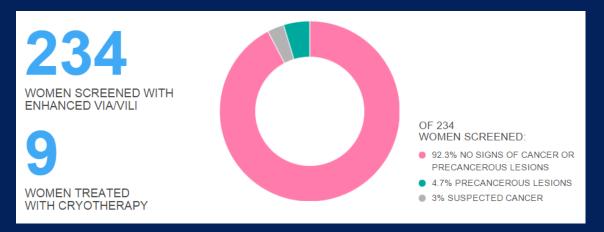
- Urban vs. rural screening camp
- Quality assurance
- In country supervisors vs. external review





Comparison of 2 screening camps





Screening camp 1, Central Nairobi July 2015 85 patients (12.6%) have dysplasia Screening camp 2, Nieri County

February 2016 9 patients (4.7%) have dysplasia

Screening camps were 100 km apart!



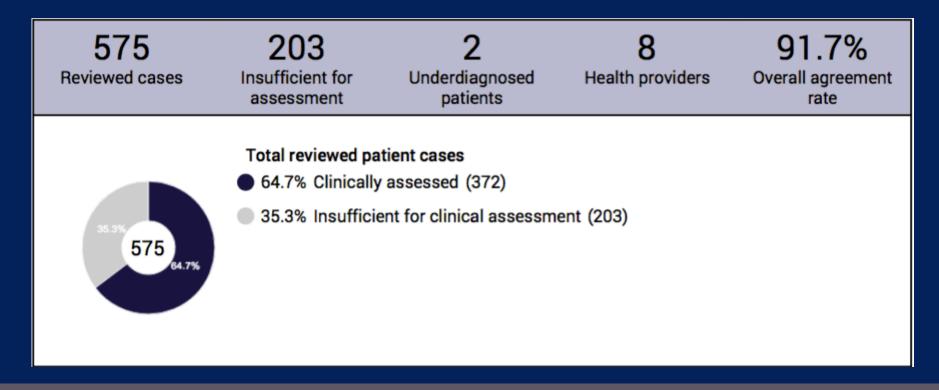






Quality assurance

- EVA units deployed at 2 clinics in Nairobi, Kenya
- Provider decision reviewed regularly by 2 local supervisors









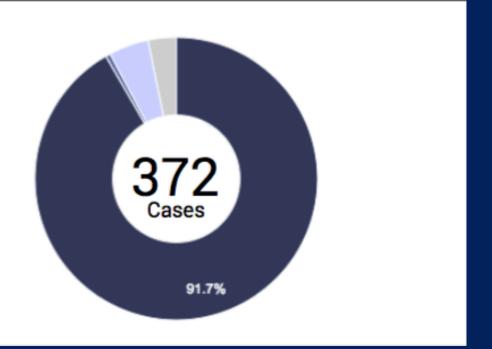


Quality assurance

Local supervisor review

Agreement rate

- 91.7% Provider in agreement with reviewer (341)
- 0.5% Provider underdiagnosed (2)
- 4.6% Provider overdiagnosed (17)
- 3.2% Provider did not record a diagnosis (12)







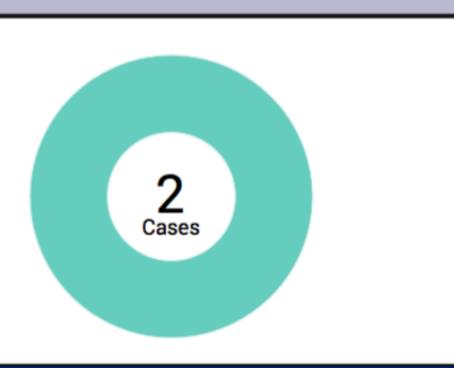


Quality assurance

Local supervisor review

Cases underdiagnosed by provider: Reviewer diagnosis

- 50% Precancerous lesion(s) (1)
 - 50% Eligible for cryo or cold coag (1)
 - 0% Ineligible for cryo or cold coag (0)
- 0% Suspected invasive cancer (0)
- 0% Cervicitis (0)





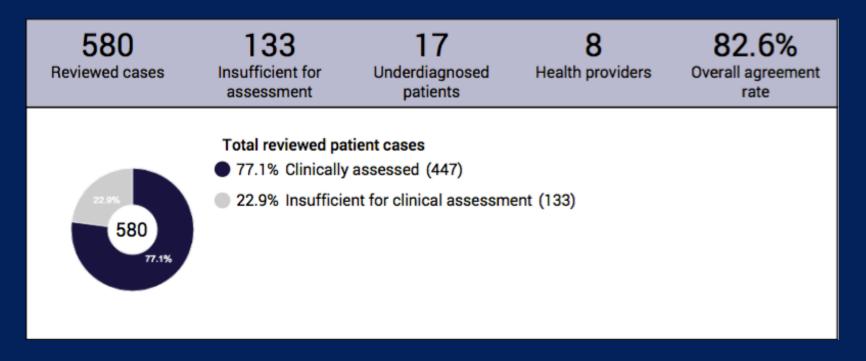






Reviewing the reviewers

- Review of providers by local supervisors repeated by US-based senior expert
- Expert review saw provider decisions but not local reviewer decisions









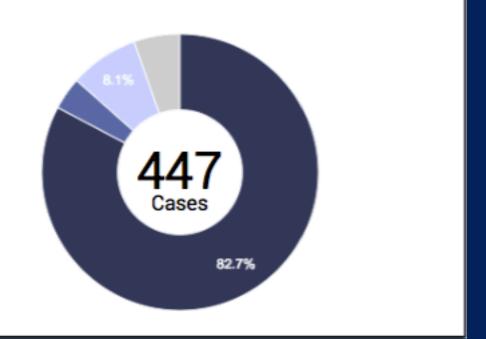


Reviewing the reviewers

Review by US-based expert

Agreement rate

- 82.6% Provider in agreement with reviewer (369)
- 3.8% Provider underdiagnosed (17)
- 8.1% Provider overdiagnosed (36)
- 5.4% Provider did not record a diagnosis (24)







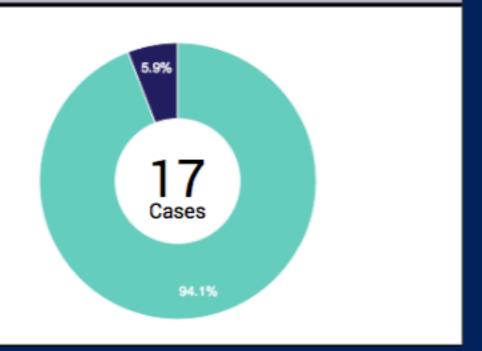


Reviewing the reviewers

Review by US-based expert

Cases underdiagnosed by provider: Reviewer diagnosis

- 94.1% Precancerous lesion(s) (16)
 - 88.2% Eligible for cryo or cold coag (15)
 - 5.9% Ineligible for cryo or cold coag (1)
- 5.9% Suspected invasive cancer (1)
- 0% Cervicitis (0)









Reflections

- Data presented as a case study
- Proof of concept of mhealth tool for remote expertise bringing direct impact abroad
- Capacity building for cervical cancer programs cannot focus solely on providers but also trainers and supervisors need further supervision
- Data driven feedback for retraining supervisors completed
- Next steps:
 - There is already a third reviewer corroborating this data
 - Optimize oversight in LMICs using low cost telemedicine





